

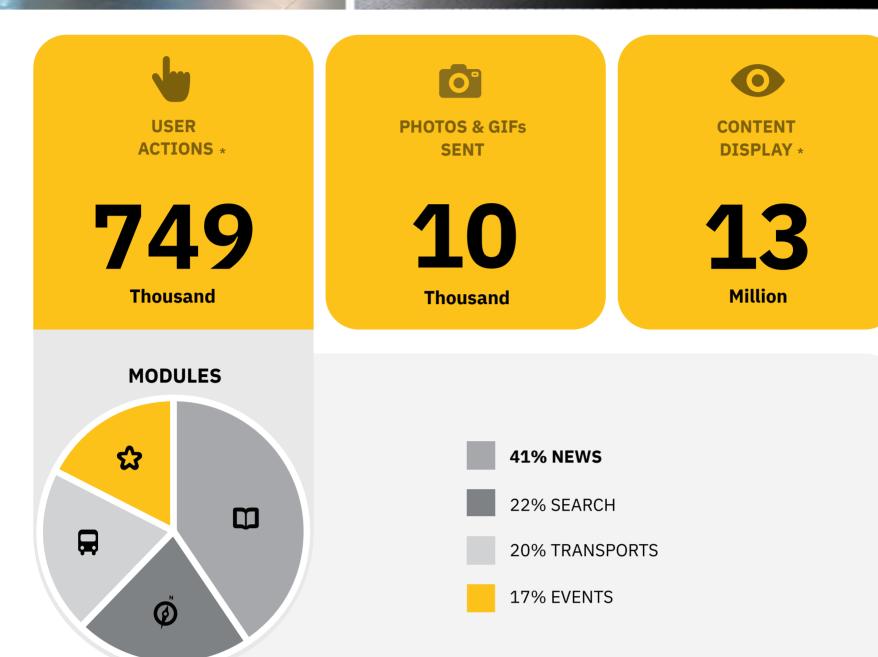
DURING THE MONTH

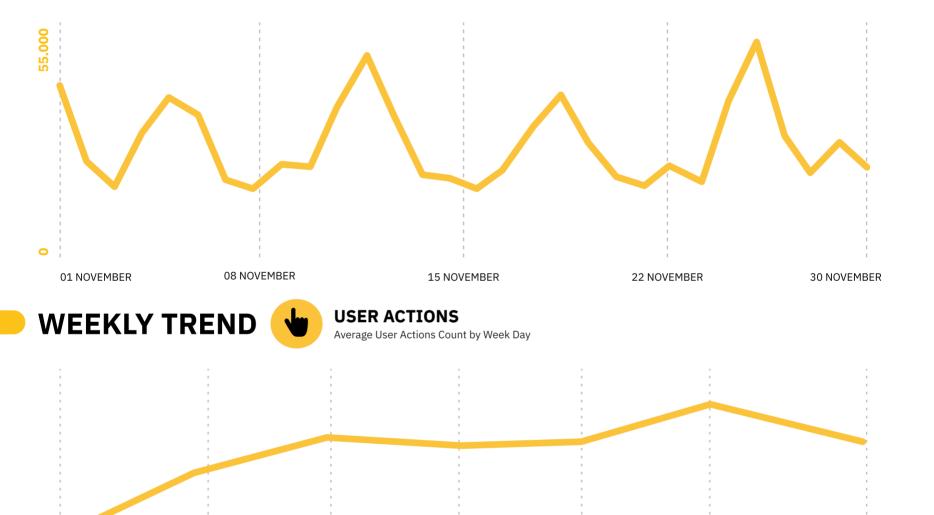
TUESDAY

MONDAY

WEDNESDAY







USER ACTIONS

Monthly User Actions Evolution

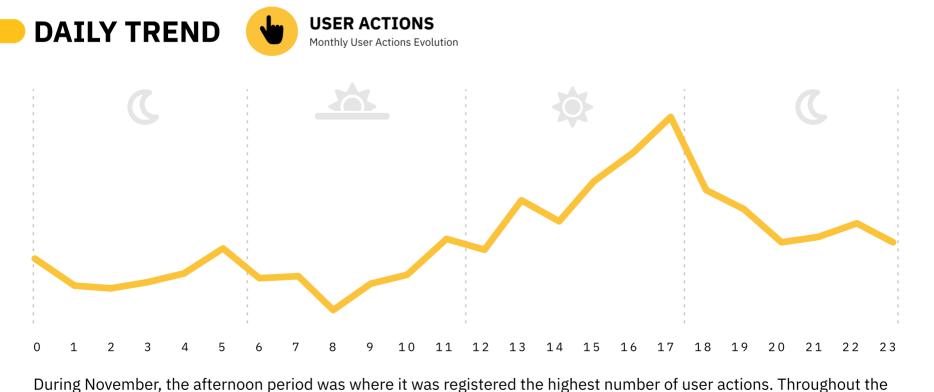
In November, Saturdays were the days with the highest number of user actions. On the other hand, Mondays registered the lowest number of user actions of the week.

THURSDAY

FRIDAY

SATURDAY

SUNDAY



day there were recorded two peaks: the first one around 1 pm, and the second one at 5 pm.

November Overall Analysis:

During November, TOMIs kept showing an excellent performance on user metrics.

User Actions*: Values indicate the number of touches made on TOMI. Content Display*: Values show the number of each content exhibited on lists, selections and search.

SUBSCRIBE NEWSLETTER

Trademark. Patented internationally. Registered design.

MAIN **AWARDS AND HONORS**

Smart Cities USA, UK and Latam awards

Citizen's engagement, E-Gov & urban innovation



Best interface









Best service

Design for society & disability inclusion **Best innovation**