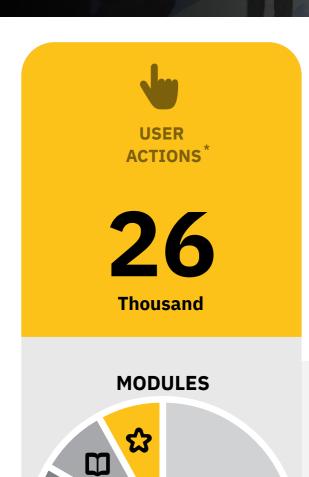
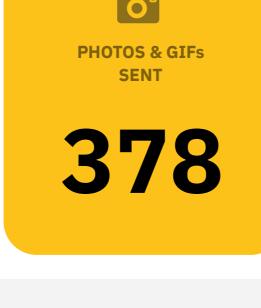


During August, the Transports Module was the more requested module on TOMI. The Transports Module has available all the key locations of Santiago de Chile and Renca, and its users can explore the best way of transportation to get there. The users of TOMI searched mainly for Mercado Central de Santiago, Barrio Concha y Toro, and Plaza de la Ciudadania.



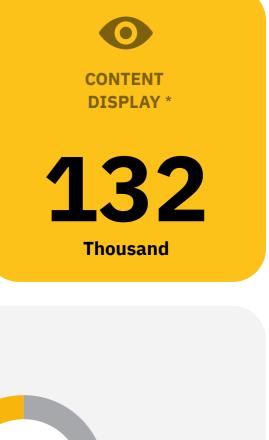




8% NEWS

8% EVENTS

41% SEARCH

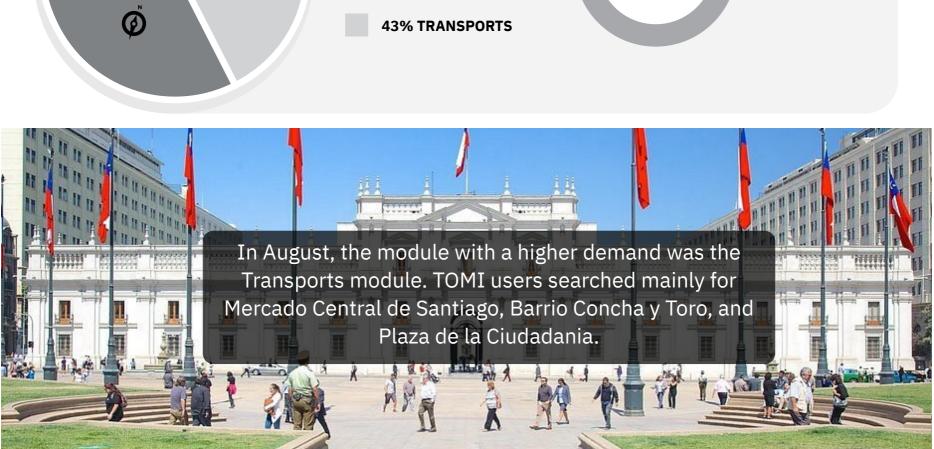


ACTIONS BY TOURISTS AND LOCALS

10%

90%

TRANSPORTS



NEWS EVENTS

TOP CONTENT CATEGORIES

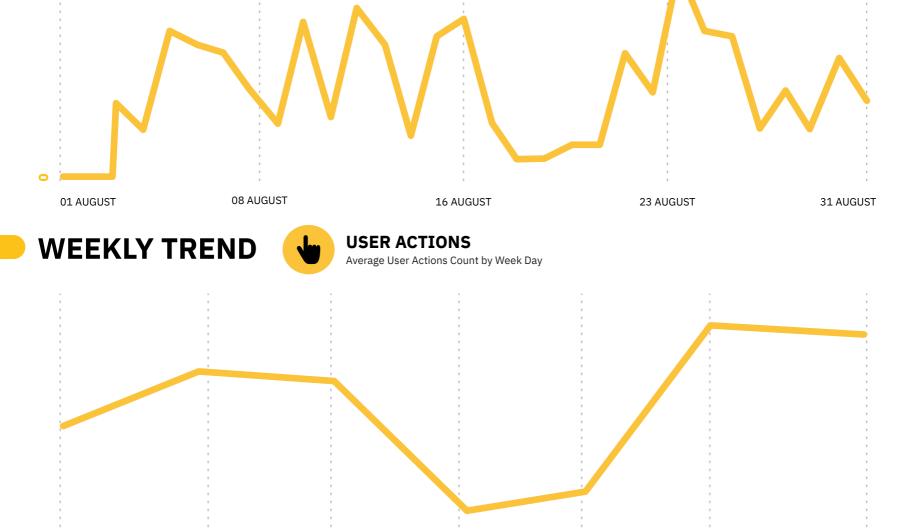


USER ACTIONS

Top Content Categories by Module



Monthly User Actions Evolution



USER ACTIONS DAILY TREND Monthly User Actions Evolution

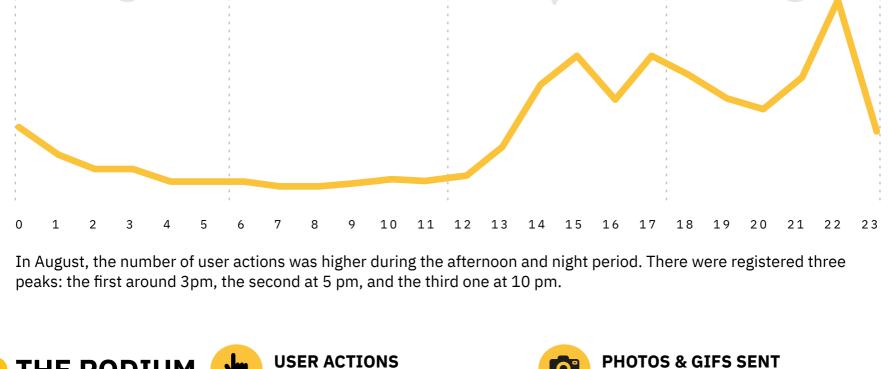
THURSDAY

In August, Saturdays and Sundays registered the highest number of user actions of the week. On the other hand,

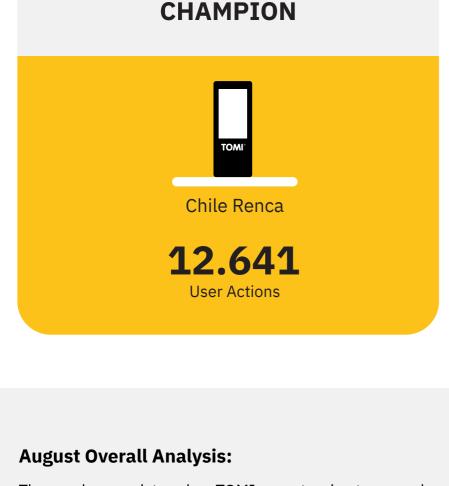
FRIDAY

SATURDAY

SUNDAY



THE PODIUM TOMI with Most User Action TOMI with more Selfies and GIFs Sent



ACTION



SELFIE

WINNER

and search.

HONORS

MONDAY

TUESDAY

WEDNESDAY

Thursdays and Fridays had the lowest number of user actions of the week.

The numbers registered on TOMI are returning to normal pre-pandemic numbers.

SUBSCRIBE NEWSLETTER

User Actions*: Values indicate the number of touches made on TOMI. Content Display*: Values show the number of each content exhibited on lists, selections



Design for society & disability inclusion

DOOH media **FEPE**



Smart Cities USA, UK and Latam awards MAIN **AWARDS AND**

Trademark. Patented internationally. Registered design.

Citizen's engagement, E-Gov & urban innovation

Award UI & UX A'DESIGN AWARD WINNER 2017 G O L D

Best interface

Best innovation