

Top Content Categories by Module

**TOP CONTENT CATEGORIES** 

**DURING THE MONTH** 

TUESDAY

WEDNESDAY

MONDAY

week quite similar.



**USER ACTIONS** 

Monthly User Actions Evolution

**USER ACTIONS** 

PEDESTRIANS\*

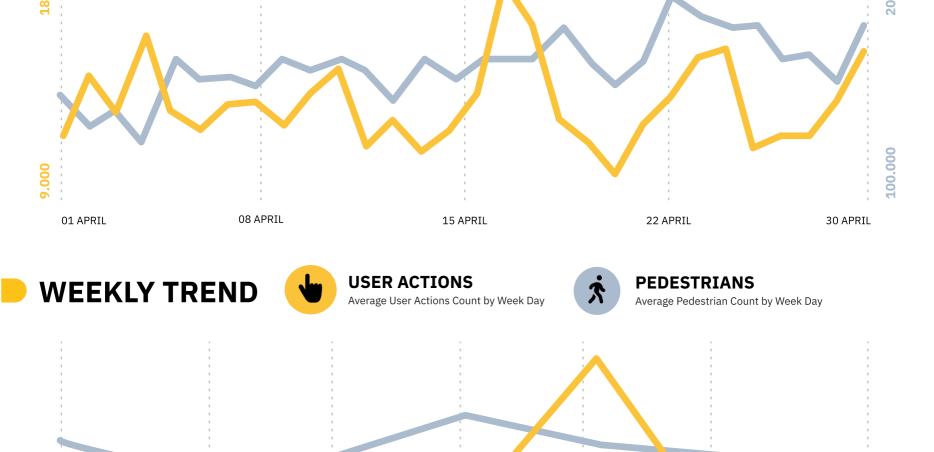
**SATURDAY** 

**SUNDAY** 

**FRIDAY** 

Monthly Pesdestrian Evolution

Monthly Pesdestrian Evolution

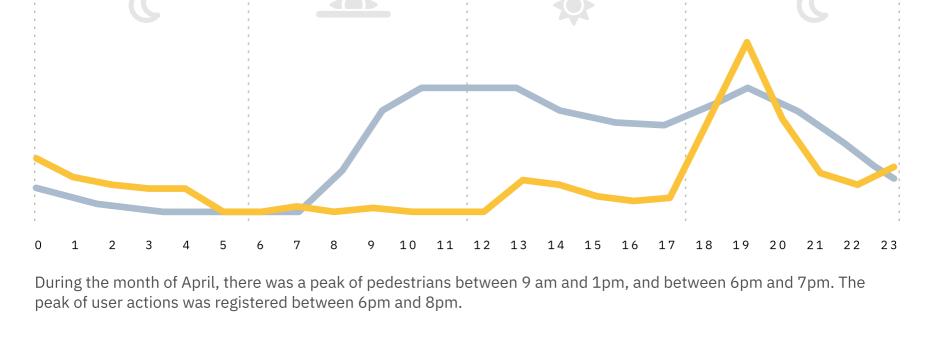


**PEDESTRIANS USER ACTIONS DAILY TREND** 

Monthly User Actions Evolution

**THURSDAY** 

In April, there was a peak of pedestrians on Thursdays. During the rest of the week there was a stable trend. Regarding user actions there was a higher trend on Fridays, with a small peak on Tuesdays, being the rest of the



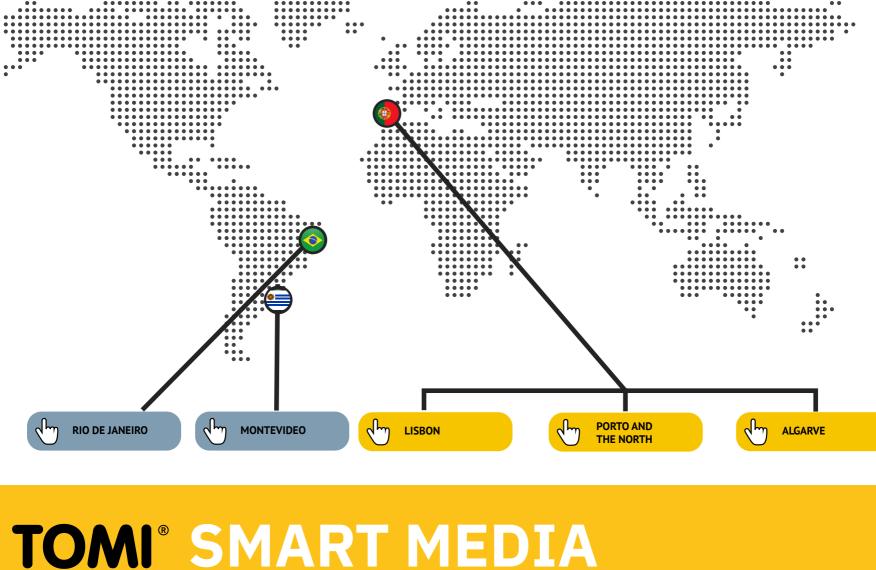
**April Overall Analysis:** 

April was marked by the continuous reopening phase in Portugal. In the rest of the Europe the number of Covid-19

cases has increased. In Latin America, there are still strict measures in place.

## User Actions\*: Values indicate the number of touches made on TOMI. Content Display\*: Values show the number of each content exhibited on lists, selections and search. Pedestrians\*: This data is completely anonymous and privacy is respected.

**LOCATIONS** 



TOMI is the best way to communicate and to reach the audience and interact in a creative way. See some of our

Communication in the right place at the right time!

campaigns in April in our networks.









Já olhou no

**SUBSCRIBE NEWSLETTER** 

Smart Cities USA, UK and Latam awards

**AWARDS** INNO VACITY **AND HONORS** Citizen's engagement, E-Gov & urban innovation

Trademark. Patented internationally. Registered design.

MAIN

Award UI & UX A'DESIGN AWARD WINNER 2017 G O L D **Best interface** 

Accessibility & inclusion Design for society & disability inclusion DOOH media **FEPE Best innovation** 

**Tourism Best service**