

#Covid19

#Real-Time

**#Alerts** 

**#PedestrianData** 

**#ComputerVision** 

#MachineLearning

# TOMI PEDESTRIAN DATA

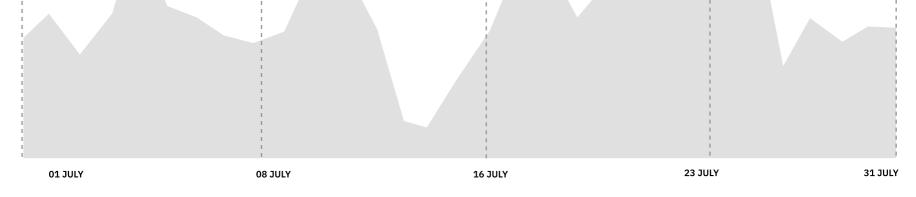
# Том

## **MONTHLY TREND**



Monthly Evolution Pedestrians


120.000



#### NOTE:

Following the trend of the previous month, the impact of the pandemic in Rio de Janeiro was growing, with preventing measures still in place.

### WEEKLY TREND

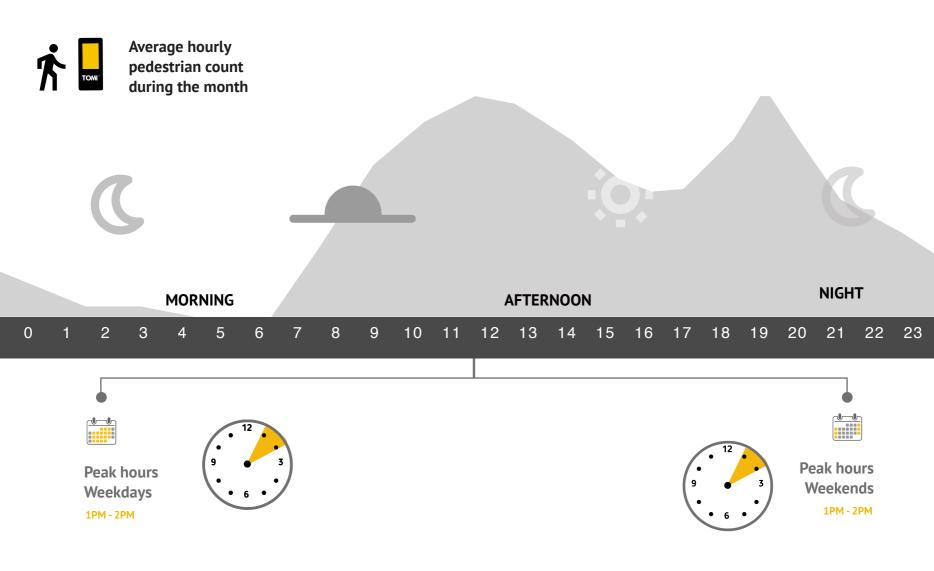





#### Weekend

There was a big trend over the weekend, especially on Sunday. The peaks were recorded between 1 and 2pm.

# **HOURLY TREND**



TOMI SMART MEDIA TOMI is the best mode to communicate and reach the desired target audience in an interactive and creative way.



**HEAT MAP** 

#### TOMI'S LOCATIONS



Areas with the highest average number of pedestrians registered during the month

In July, the TOMIs that registered the highest number of pedestrians were in **Copacabana** neighborhood.

